BULLS

BEARS

WHAT'S FALLING

Daily Derivatives & Market Report NOV 09, 2023

MARKET COMMENTARY



Indian equity benchmarks made slightly positive start on Thursday as crude oil prices softened overnight. Soon, markets turned volatile ahead of weekly F&O expiry. Foreign fund outflows also dented sentiments. Provisional data from the National Stock Exchange showed that foreign institutional investors offloaded shares worth Rs 84.55 crore on November 8. In noon session, markets managed erase losses and traded above water for short span. Traders took encouragement as the governor of the Reserve Bank of India (RBI) said India is vulnerable to 'recurring and overlapping' food price shocks despite the recent moderation in inflation. Some support came in as S&P Global Ratings said India's economy has a track record of strong growth and retained its 6% growth forecast for current fiscal year. Separately, S&P researchers said the Indian government will likely stick close to its fiscal deficit target and the consolidation path till fiscal year 2026, despite the extension of the free foodgrain scheme announcement and the possibility of more such expenditure initiatives as India heads towards general elections next year.

However, in afternoon session, local indices wipe out all the gains and fell below neutral lines. soon markets extend their losses and ended the session near days' lowest points as markets participants avoided taking any long positions as Fed Chair Jerome Powell didn't comment on monetary policy or the economic outlook in prepared remarks at a conference on Wednesday. He will appear again on a panel discussing monetary policy challenges later today. Continued tensions between Israel and Palestine kept investors on sideline. Sentiments got hit, amid a private report stating that India's industrial growth likely cooled to 7.5 percent in September on account of some weakening of momentum in activity. According to a report, industrial growth as per the Index of Industrial Production (IIP) - likely fell in September for the first time in three months, with high-frequency data indicative of a slowdown.

On the global front, European markets were trading higher boosted by AstraZeneca and Adyen on strong earnings, while markets awaited the Federal Reserve Chair's remarks on the monetary policy outlook after European Central Bank officials played down market bets around rate cuts. Asian markets ended mostly in green after China slipped into a deflation again in October on falling food prices and producer prices continued to decline amid renewed economic weakness. The figures from the National Bureau of Statistics revealed that consumer prices dropped 0.2 percent in October from a year ago after staying flat in September. The rate matched expectations. Back home, Life insurance companies reported 7.64% rise on a year-on-year basis in premium to Rs 26819.01 crore during October 2023 as compared to Rs 24916.58 crore in same month a year ago.

MARKET SELFIE



MARKET SUMMARY

Domestic Indices	Close	Points	% Change
SENSEX	64832.20	-143.41	-0.22
NIFTY	19395.30	-48.20	-0.25
MIDCAP	32460.25	18.36	0.06
SMLCAP	38233.60	-104.10	-0.27
BSEFMC	18800.41	-167.49	-0.88
AUTO	37266.31	349.79	0.95
POWER	4541.61	7.53	0.17
REALTY	5235.97	61.74	1.19
BSE IT	31329.10	-232.08	-0.74
BANKEX	49460.62	59.59	0.12
OIL GAS	19210.17	-144.42	-0.75
METAL	22901.51	61.86	0.27
INDIA VIX	10.98	-0.06	-0.54

ADVANCE - DECLINE

Index	Advance	Decline	Unchanged
NSE	1170	1315	54
BSE	1655	2050	122

MARKET TURNOVER (₹ in Crs)

Segment	Segment Current Previo		Net %
BSE CASH	4739	4913	(4)
NSE CASH	67701	66956	1
NSE F&O	34519636	44974057	(23)

KEY INDICES RATIOS

INDEX	P/E	P/B	Dividend Yield
NIFTY	20.97	3.41	1.42
SENSEX	22.92	3.34	1.24

KEY NUMBERS TRACKER



FII - DII ACTIVITY IN CASH SEGMENT (₹ in Crs)

FII-DII*	Buy	Sell	Net
DII	7931	6418	1512
FII	7167	8879	(1712)

Note: FPI & DII Figures are provisional

FII ACTIVITY IN DERIVATIVES SEGMENT (₹ in Crs)

FII	Buy	Sell	Net
Index Futures	1924.73	1940.06	(15)
Index Options	1710003.36	1755081.19	(45078)
Stock Futures	13147.30	14123.07	(976)
Stock Options	15126.44	15394.13	(268)

PUT-CALL RATIO

Index	Current	Previous
NIFTY	0.90	0.98
BANK NIFTY	0.98	0.76

DOLLAR INDEX

Dollar Index	Current	Previous	% Change
DXY	105.64	105.54	0.10

10-YEARS G-SEC YIELD

Country	Current	Previous	% Change
INDIA	7.275	7.266	0.12
USA	4.554	4.527	0.60

KEY COMMODITIES TRACKER (in \$)

Commodity	Current	Change Points	% Change
Gold	1947.31	-3.44	-0.18
Silver	22.50	-0.04	-0.18
Crude-Oil	75.91	0.58	0.77
Brent-Crude	80.18	0.64	0.85

CURRENCY FUTURES & INDEX TRENDS TRACKER



CURRENCY FUTURES

Expiry	Close	Change Points	% Change
28 NOV-23 USD-INR	83.30	0.00	0.00
28 NOV-23 EUR-INR	89.03	0.06	0.07
28 NOV-23 GBP-INR	102.15	-0.01	-0.01
28 NOV-23 JPY- INR	55.31	-0.16	-0.30

INDICES – SUPPORT-RESISTANCE-PIVOT LEVELS

Index	Close	S2	S 1	Pivot	R1	R2
NIFTY	19395	19327	19361	19413	19447	19498
SENSEX	64832	64605	64718	64883	64996	65160
NIFTY FUTURES	19491	19437	19464	19494	19521	19551
BANK NIFTY	43684	43367	43525	43701	43859	44035
CNX IT	30718	30451	30584	30789	30922	31126
CNX MIDCAP	40538	40331	40435	40558	40661	40784
CNX SMALLCAP	13303	13224	13264	13331	13371	13438
INDIA VIX	10.98	9.99	10.48	10.87	11.36	11.75

INDEX TREND ANALYSIS

Index	Daily	Weekly	Monthly
NIFTY	NEUTRAL	NEUTRAL	NEUTRAL
SENSEX	NEUTRAL	NEUTRAL	NEUTRAL
NIFTY FUTURES	NEUTRAL	NEUTRAL	NEUTRAL
BANK NIFTY	NEUTRAL	NEUTRAL	NEUTRAL
CNX IT	SELL	NEUTRAL	NEUTRAL
CNX MIDCAP	Buy	NEUTRAL	Buy
CNX SMALLCAP	Buy	Buy	Buy
INDIA VIX	SELL	NEUTRAL	NEUTRAL

SECURITIES BAN IN F&O TRADES FOR 10-11-2022

CHAMBLFERT, DELTACORP, GNFC, MCX



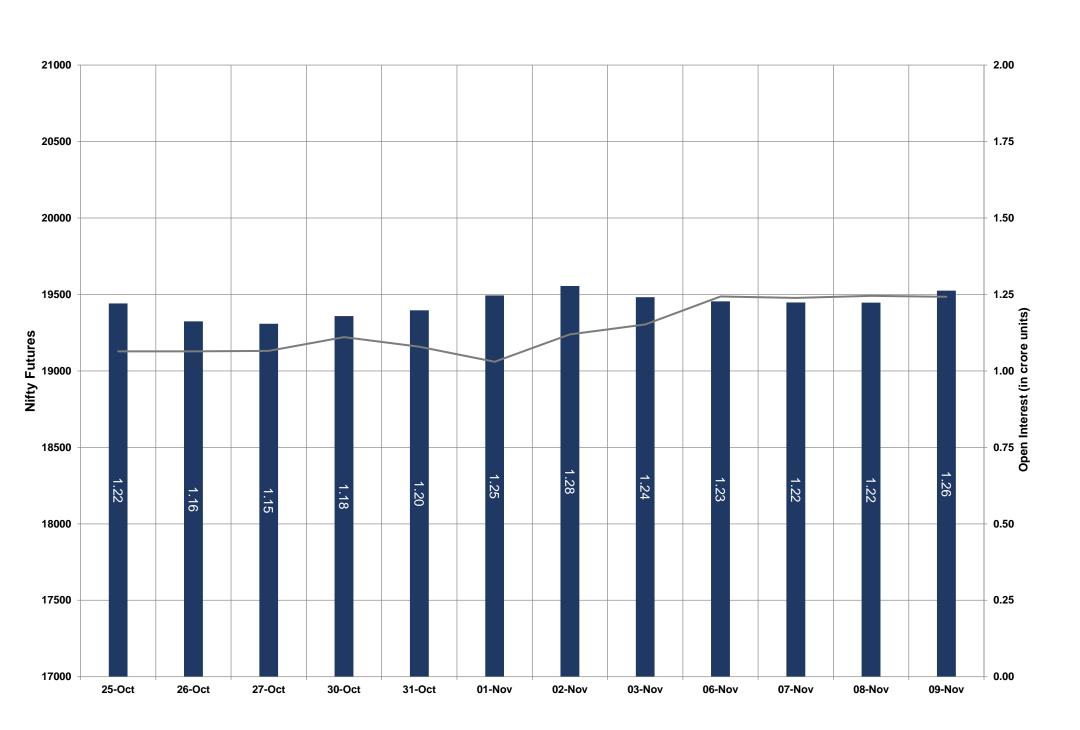
NIFTY

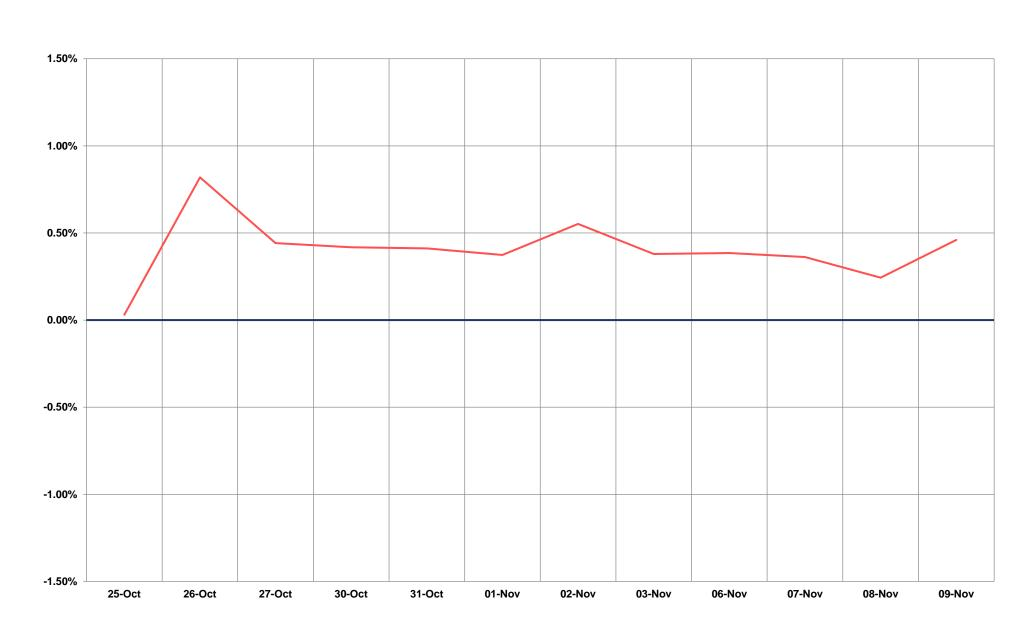


- Nifty Cash = 19395.30 (-0.25%)
- Resistance levels = 19520 and 19650
- Support levels = 19300 and 19240



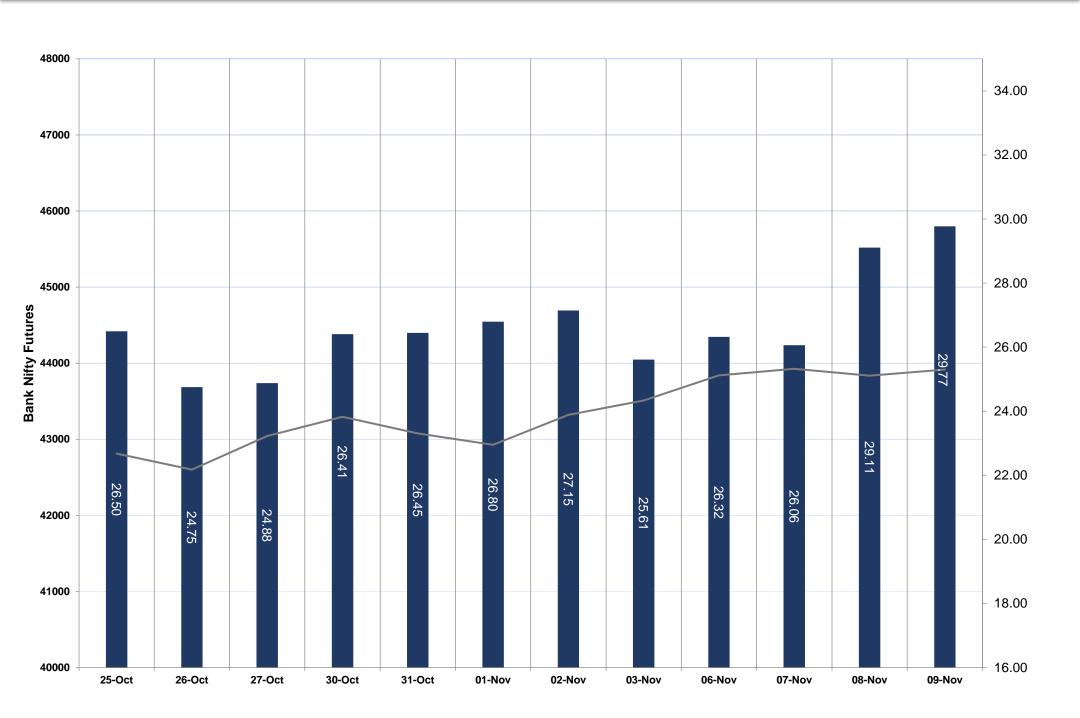
NIFTY FUTURES

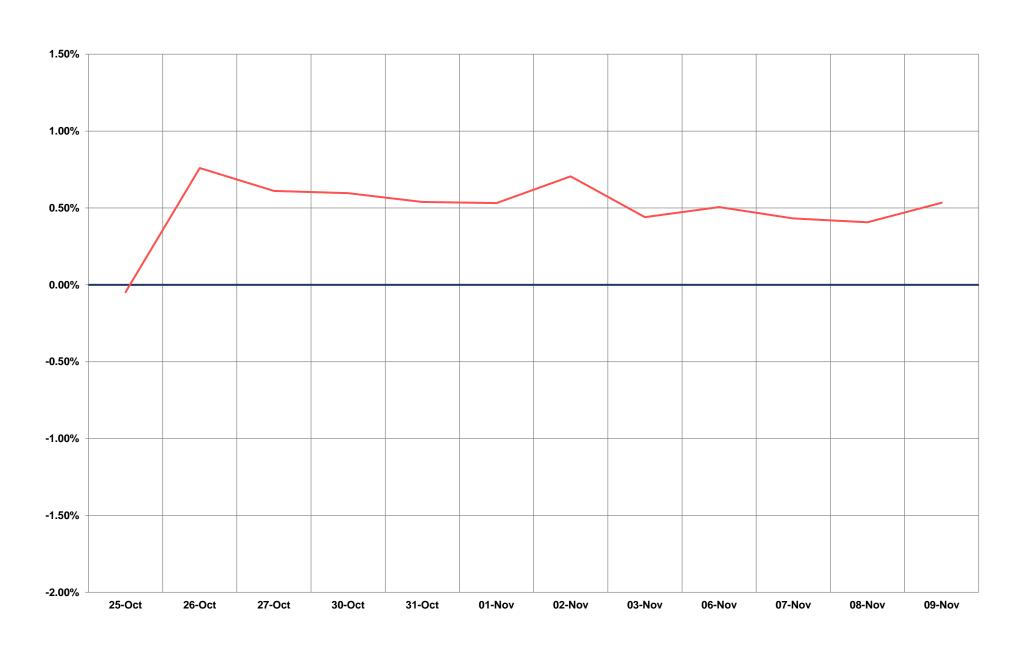




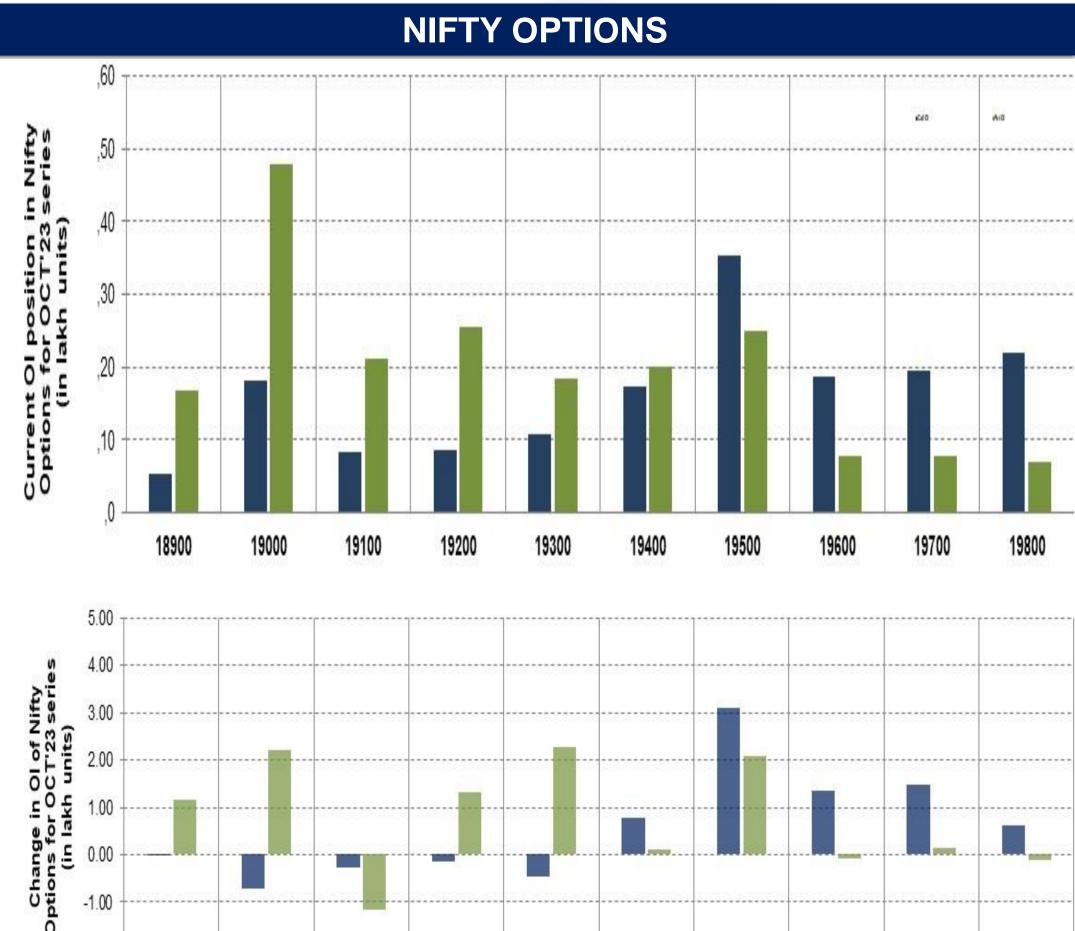


BANK NIFTY FUTURES









- Most Active Nifty Call with an addition of 0.31 million in Open Interests is Strike Price of 19500
- Most Active Nifty Put with an addition of 0.22 millions in Open Interests is Strike Price of 19300
- Maximum Open Interest an outstanding was 3.54 millions for Calls at Strike Price of 19500
- Maximum Open Interest an outstanding was 4.78 millions for puts at Strike Price of 19000

Disclaimer



The Information provided by SMS or in newsletter or in any document has been prepared by Shah Investor's Home Ltd (SIHL). The Information provided by SMS or in newsletter does not constitute an offer or solicitation for the purchase or sale of any financial instrument or as an official confirmation of any transaction. The information contained herein is from publicly available data or other sources believed to be reliable, but we do not represent that it is accurate or complete and it should not be relied on as such. SIHL or any of its affiliates/ group companies shall not be in any way responsible for any loss or damage that may arise to any person from any error in the information contained in this report or SMS. This Information provided by SMS, reports or in newsletter is provided for assistance only and is not intended to be and must not alone be taken as the basis for an investment decision. The user assumes the entire risk of any use made of this information. Each recipient of this Information provided by SMS, report or in newsletter should make such investigation as it deems necessary to arrive at an independent evaluation of an investment in the securities of companies referred to in this information provided by SMS, report or in newsletter (including the merits and risks involved), and should consult his own advisors to determine the merits and risks of such investment. The investment discussed or views expressed may not be suitable for all investors. This information is strictly confidential and is being furnished to you solely for your information.

The information should not be reproduced or redistributed or passed on directly or indirectly in any form to any other person or published, copied, in whole or in part, for any purpose. The information provided by report or SMS is not directed or intended for distribution to, or use by, any person or entity who is a citizen or resident of or located in any locality, state, country or other jurisdiction, where such distribution, publication, availability or use would be contrary to law, regulation or which would subject SIHL and affiliates/ group companies to any registration or licensing requirements within such jurisdiction. The distribution of this Information provided by SMS or in newsletter in certain jurisdictions may be restricted by law, and persons in whose possession this Information provided by SMS or in newsletter comes, should inform themselves about and observe, any such restrictions. The information given or Information provided by SMS, report or in newsletter is as of the date of the issue date of report or the date on which SMS provided and there can be no assurance that future results or events will be consistent with this information. This information is subject to change without any prior notice. SIHL reserves the right to make modifications and alterations to this statement as may be required from time to time. However, SIHL is under no obligation to update or keep the information current.

Nevertheless, SIHL is committed to providing independent and transparent recommendation to its client and would be happy to provide any information in response to specific client queries. Neither SIHL nor any of its affiliates, group companies, directors, employees, agents or representatives shall be liable for any damages whether direct, indirect, special or consequential including lost revenue or lost profits that may arise from or in connection with the use of the information. Past performance is not necessarily a guide to future performance. The disclosures of interest statements incorporated in the Information provided by SMS, report or in newsletter are provided solely to enhance the transparency and should not be treated as endorsement of the views expressed in the report. The analyst for this report certifies that all of the views expressed in this report accurately reflect his or her personal views about the subject company or companies and its or their securities, and no part of his or her compensation was, is or will be, directly or indirectly related to specific recommendations or views expressed in this report.